# DETERMINING THE KEY OF A SONG OR RECORDING

Ukulele Tuesdays – Evergreen Library

May 21, 2019



## PLAYING MUSIC IS MORE THAN JUST MEMORIZING A BUNCH OF CHORDS ON YOUR INSTRUMENT.

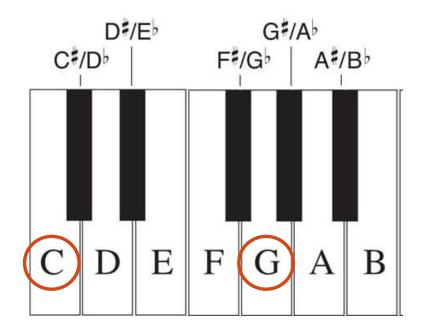
That's difficult. And takes a long time.

## SONG KEYS

- Every song is played in a Key
- The Key denotes the *Root Note* (or *Tonic*)
- Why have different keys?
  - To fit a singer's vocal range
  - Some key's are easier to play on certain instruments
  - Some keys are easier to read than others (C Major vs D# Minor)
  - Some composers just like certain keys

## 24 POSSIBLE KEYS

- Keys are either Major or Minor
- And have one of 12 possible Root Notes
  - One for each piano key within a single octave
- We mostly play in the Key of C-Major and G-Major



## **RESOLVING TO THE ROOT**

- There is a lot of theory on song writing
- In general
  - A song's melody (the singing part) resolves to the root note of the song's key at the end of a chorus
  - Most of time it resolves at the end of a verse, too

Row Row Row your Boat in Key of C-Major

#### Verse

[C]Row row row your boat [C]Gently down the stream [C]Merrily, merrily, merrily, merrily [G]Life is but a [C]dream

The melody resolves to the root note: **C** 



### FRET BOARD REVIEW

Reviewing the C-Major Scale

Nut	G4	C4	E4	<u>A4</u>
Fret 1	A⊌/G♯	C♯/D♭	Ē	A♯/B♭
Fret 2	A	0	F♯/G♭	В
Fret 3	A♯/B♭	D♯/E♭	G	C
Fret 4	В	E	A⊮/G♯	C♯/D♭
Fret 5	c	F	A	D
Fret 6	C♯/D♭	F♯/G♭	A♯/B♭	D♯/E♭
Fret 7	D	G	В	E
Fret 8	D♯/E♭	A♭/G♯	C	F
Fret 9	E	A	C♯/D♭	F♯/G♭
Fret 10	F	A♯/B♭	D	G
Fret 11	F♯/Gb	В	D♯/E♭	A♭/G♯
Fret 12	G	C	E	А
Fret 13	A⊌/G♯	C♯/D♭	F	A♯/B♭

6

### DETERMINING THE KEY OF A RECORDING

### This method works for most songs, but music often has outliers

- Tune your instrument first!
- Steps:
  - 1. Listen carefully to the final note played at the end of a chorus (and usually the verse, too)
  - 2. Pluck the string at different frets until you find the same note (ex.  $3^{rd}$  fret = Note C)
  - 3. Once you find the note, you know the root chord of the song. (ex. C Major, probably)
  - 4. Thus the song is in that key (ex. Key of C Major)
- When the next chorus comes, strum that chord to verify it sounds right.
- Watching the fret hand of the person playing can give you clues



### Turn! Turn! Turn! by The Byrds

https://www.youtube.com/watch?v=W4ga\_M5Zdn4



#### Chorus

To every-thing turn, turn, turn There is a season turn, turn, turn And a time to every purpose, under neaven

#### Verse

A time to be born, a time to die A time to plant, a time to reap A time to kill, a time to heal A time to laugh, a time to weep

#### Chorus

To every-thing turn, turn, turn There is a season turn, turn, turn And a time to every purpose, under heaven

#### Verse 2

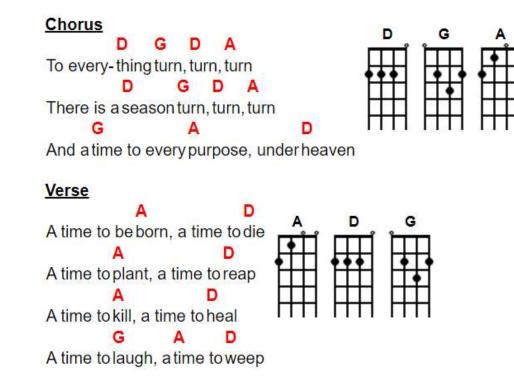
A time to build up, a time to break down A time to dance, a time to mourn A time to cast away stones, a time to gather stones together

Nut	G4	C4	E4	A4
Fret 1	A⊮/G♯	C♯/D♭	F	A♯/B♭
Fret 2	A	D	F♯/G♭	В
Fret 3	A♯/B♭	D♯/E♭	G	С
Fret 4	В	E	A⊮/G♯	C♯/D♭
Fret 5	c	F	A	D
Fret 6	C♯/D♭	F♯/Gb	A♯/B♭	D♯/E♭
Fret 7		G	В	E
Fret 8	D♯/E♭	A♭/G♯	C	F
Fret 9	E	A	C♯/D♭	F♯/Gb
Fret 10	F	A♯/B♭	D	G
Fret 11	F♯/G♭	В	D‡/E⊾	A♭/G♯
Fret 12	G	C	E	A
Fret 13	A⊌/G♯	C♯/D♭	F	A♯/B♭
				•



- Turn! Turn! Turn! by The Byrds
- <u>https://www.youtube.com/watch?v=W4ga\_M5Zdn4</u>
- Chorus resolves to an = Note D
- Key of D Major (not minor)
- Thus, chords D, G and A
  - (because of the 1, 4, 5 pattern)

Nut	G4	C4	E4	A4
Fret 1	A♭/G♯	C♯/D♭	F	A♯/B♭
Fret 2	A	0	F♯/G♭	В
Fret 3	A♯/B♭	D♯/E♭	G	C
Fret 4	В	E	<mark>A♭/G</mark> ♯	C♯/D♭
Fret 5	c	I F I	A	D
Fret 6	C♯/D♭	F♯/G♭	A♯/B♭	D♯/Eb
Fret 7	D	G	В	E
Fret 8	D♯/E♭	A♭/G♯	С	F
Fret 9	E	A	C♯/D♭	F♯/G♭
Fret 10	F	A♯/B♭	D	G
Fret 11	F♯/G♭	В	D♯/E♭	A♭/G♯
Fret 12	G	C	E	A
Fret 13	A⊮/G‡	C♯/D♭	F	A♯/B♭
	•			



https://www.internetchorddatabase.com/Songs/Turn Turn Turn by Pete Seeger v1/D Major?v ml=lcal&ft=0&cdk=D\_Major&rrs=1&cl=eng&scc=cbs&tu=4



### Hallelujah by Jeff Buckley

https://www.youtube.com/watch?v=y8AWFf7EAc4



#### Verse 1

Now I've heard there was a secret chord That David played, and it pleased the Lord But you don't really care for music do you? It goes like this, the fourth, the fifth The minor fall, the major lift The baffled king com-posing Halle-lujah

#### Chorus

Halle-lujah, Halle-lujah Halle-lujah, Halle-lu-uu jah

#### Verse 2

Your faith was strong but you needed proof You saw her bathing on the roof Her beauty and the moonlight over-threw you She tied you to a kitchen chair She broke your throne, and she cut your hair And from your lips she drew the Halle-lujah

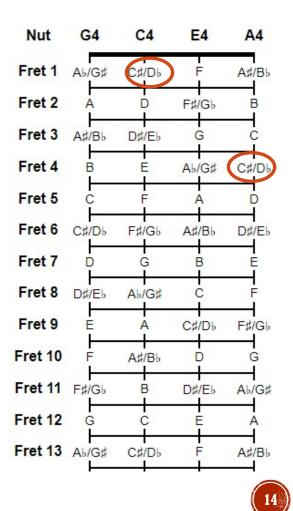
#### Chorus

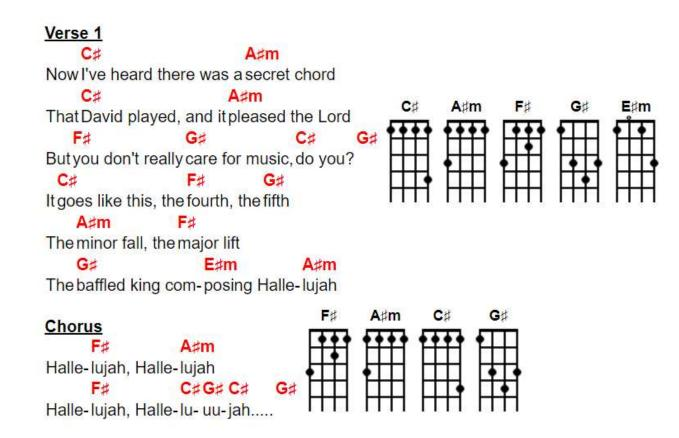
Halle-lujah, Halle-lujah Halle-lujah, Halle-lu-ut-jah

Nut	G4	C4	E4	A4
Fret 1	A⊮/G♯	C♯/D♭	F	A♯/B♭
Fret 2	A	D	F♯/G♭	В
Fret 3	A♯/B♭	D♯/E♭	G	С
Fret 4	В	E	A⊮/G♯	C♯/D♭
Fret 5	c	F	A	D
Fret 6	C♯/D♭	F♯/G♭	A♯/B♭	D♯/E♭
Fret 7	D	G	В	E
Fret 8	D♯/E♭	A♭/G♯	C	F
Fret 9	E	A	C♯/D♭	F♯/G♭
Fret 10	F	A♯/B♭	D	G
Fret 11	F♯/G♭	В	D♯/E♭	<mark>A</mark> ⊌/G♯
Fret 12	G	C -	E	А
Fret 13	A♭/G♯	C♯/D♭	F	A♯/B♭

Hallelujah by Jeff Buckley

- <u>https://www.youtube.com/watch?v=y8AWFf7EAc4</u>
- Chorus resolves to 1<sup>st</sup> Fret on 2<sup>nd</sup> string = Note C#
- Key of C# Major (not minor)
- Thus, chords C#, F# and G# (and others)



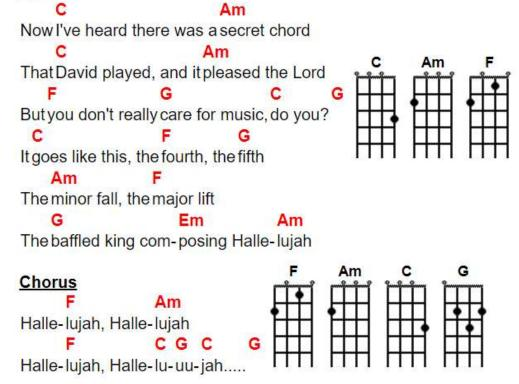


https://www.internetchorddatabase.com/Songs/Hallelujah by Leonard Cohen/C-Sharp Major?vml=lcal&ft=0&cdk=C-Sharp Major&rrs=1&cl=eng&scc=cbs&tu=4

#### Capo 1st fret

#### Instrumental Intro (1:10)

#### Verse 1



https://www.internetchorddatabase.com/Songs/Hallelujah by Leonard Cohen/C-Sharp Major?vml=lcal&ft=0&cdk=C Major&rrs=1&cl=eng&scc=cbs&tu=4

Em

G

### Hallelujah by Pentatonix

https://www.youtube.com/watch?v=LRP8d7hhpoQ



#### Verse 1

Now I've heard there was a secret chord That David played, and it pleased the Lord But you don't really care for music do you? It goes like this, the fourth, the fifth The minor fall, the major lift The baffled king com-posing Halle-lujah

#### Chorus

Halle-lujah, Halle-lujah Halle-lujah, Halle-lu-uu jah

#### Verse 2

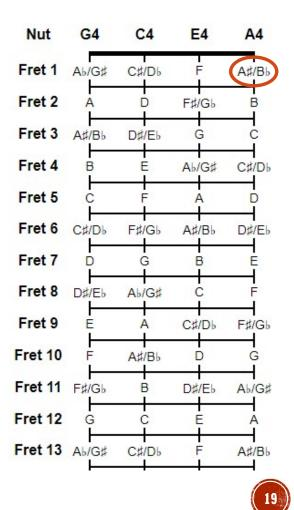
Your faith was strong but you needed proof You saw her bathing on the roof Her beauty and the moonlight over-threw you She tied you to a kitchen chair She broke your throne, and she cut your hair And from your lips she drew the Halle-Iujah

#### Chorus

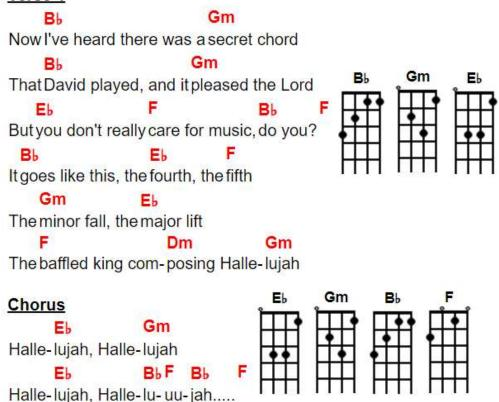
Halle-lujah, Halle-lujah Halle-lujah, Halle-lu-ut-jah

Nut	G4	C4	E4	A4
Fret 1	A⊮/G♯	C♯/D♭	F	A♯/B♭
Fret 2	A	D	F♯/G♭	В
Fret 3	A♯/B♭	D♯/E♭	G	С
Fret 4	В	E	A⊮/G♯	C♯/D♭
Fret 5	c	F	A	D
Fret 6	C♯/D♭	F♯/G♭	A♯/B♭	D♯/E♭
Fret 7	D	G	В	E
Fret 8	D♯/E♭	A♭/G♯	C	F
Fret 9	E	A	C♯/D♭	F♯/G♭
Fret 10	F	A♯/B♭	D	G
Fret 11	F♯/G♭	В	D♯/E♭	<mark>A</mark> ⊌/G♯
Fret 12	G	C -	E	А
Fret 13	A♭/G♯	C♯/D♭	F	A♯/B♭

- Hallelujah by Pentatonix
- <u>https://www.youtube.com/watch?v=LRP8d7hhpoQ</u>
- Chorus resolves to  $1^{st}$  Fret on  $4^{th}$  string = Note Bb
- Key of Bb Major (not minor)
- Thus, chords Bb, E b and F (and others)



#### Verse 1



Dm

F

https://www.internetchorddatabase.com/Songs/Hallelujah by Leonard Cohen/Bflat Major?vml=lcal&ft=0&cdk=B-flat Major&rrs=1&cl=eng&scc=cbs&tu=4



# QUESTIONS?