READING TABLATURE

Ukulele Tuesdays – Evergreen Library June 18, 2019






PLAYING MUSIC IS MORE THAN JUST MEMORIZING A BUNCH OF CHORDS ON YOUR INSTRUMENT.

That's difficult. And takes a long time.

TABLATURE

- Tablature (or tab for short) is a form of musical notation indicating instrument fingering rather than musical pitches
- Requires some sheet-music reading knowledge
- Indicates strums, single notes, and plucked strings
- Allows for playing more complicated music with your instrument







TABLATURE VS. MUSIC NOTATION

Greensleves



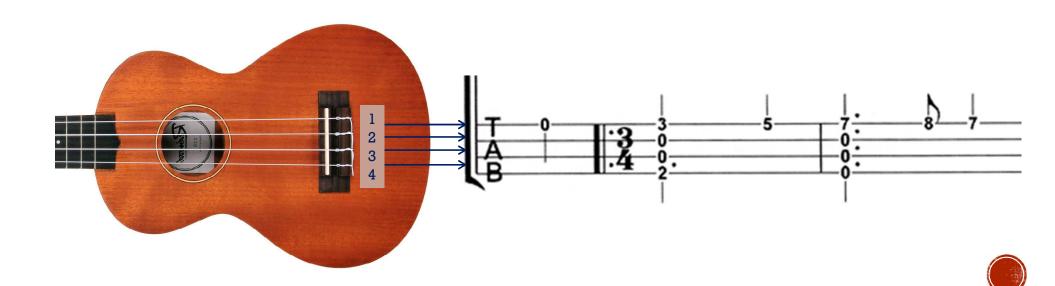
BASIC MUSIC NOTATION






READING TAB

• Each row on a line of TAB represents one of the physical strings on the ukulele.



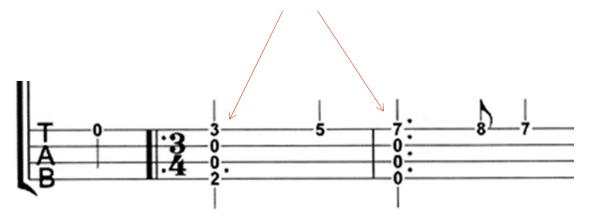
FRETS FRETTED

- The numbers on the rows indicate which frets should be pressed, 0 indicating an open string (these numbers are not the finger number)
- The location of the numbers indicates when the string should be struck




CHORD SHAPES?

- Not necessarily chord shapes that you'll know.
- Musically, they are likely chords, but complex ones.
- You'll have to figure out the fingering on your own.



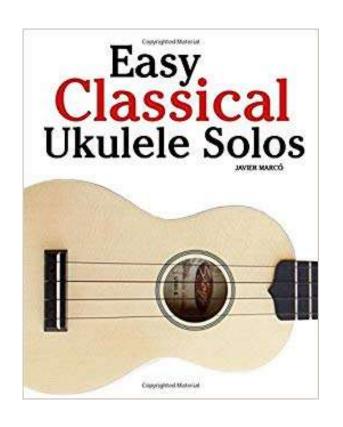
FINGERINGS





GREENSLEVES



GOOD TAB BOOKS







OUESTIONS?